-+++Please fill in the name of the event you are preparing this manuscript for.		SPE Western Regional Meeting		
Please fill in your 6-digit SPE manuscript number.		SPE-212946-MS		
Please fill in your manuscript title.		Literature Review and Experimental Observations of the Effects of Salinity, Hardness, Lithology, and ATBS Content on HPAM Polymer Retention for the Milne Point Polymer Flood		
Please fill in your auth	or name(s) and o	company affiliation.		
Given Name	Middle Nam	ne Surname	Company	
Randall	Scott	Seright	New Mexico Tech	
Dongmei		Wang	University of North Dakota	

This template is provided to give authors a basic shell for preparing your manuscript for submittal to an SPE meeting or event. Styles have been included (Head1, Head2, Para, FigCaption, etc.) to give you an idea of how your finalized paper will look before it is published by SPE. All manuscripts submitted to SPE will be extracted from this template and tagged into an XML format; SPE's standardized styles and fonts will be used when laying out the final manuscript. Links will be added to your manuscript for references, tables, and equations. Figures and tables should be placed directly after the first paragraph they are mentioned in. The technical content of your paper WILL NOT be changed. Please start your manuscript below.

Abstract

At the Milne Point polymer flood (North Slope of Alaska), polymer retention is dominated by the clay, illite. Illite (and kaolinite) cause no delay in polymer propagation in Milne Point core material, but they reduce the effective polymer concentration and viscosity by a significant amount (e.g., 30%), thus reducing in efficiency of oil displacement until the full injected polymer concentration is regained (which requires several pore volumes of throughput). This work demonstrates that polymer retention on illite is not sensitive to monovalent ion concentration, but it increases significantly with increased divalent cation concentration. Incorporation of a small percentage of ATBS monomers into HPAM polymers is shown to dramatically reduce retention. Results are discussed in context with previous literature reports. Bridging adsorption was proposed as a viable mechanism to explain our results. Interestingly, an extensive literature review reveals that polymer retention (on sands and sandstones) is typically only modestly sensitive to the presence of oil. Extensive examination of literature on inaccessible pore volume suggests the parameter was commonly substantially overestimated, especially in rock/sand more permeable than 500 md (which comprises the vast majority of existing field polymer floods).

Introduction

Depending on the magnitude and form of the polymer retention function, polymer retention can have a major impact on the technical feasibility and economics of a field-scale polymer flood (Manichand and Seright 2014, Wang et al. 2020, Seright and Wang 2022). Various mechanisms could contribute to polymer retention, including adsorption, mechanical entrapment (in various forms), hydrodynamic retention, and precipitation (Manichand and Seright 2014).

In previous work (Wang et al. 2020, Seright and Wang 2022, 2023), we identified and characterized a "tailing" phenomenon during studies of HPAM polymer retention in Milne Point core material (in support of polymer flooding field trials on the North Slope of Alaska). In these experiments, polymer propagated through Milne Point (Schrader Bluff) core material without any delay (relative to a water tracer), but the effluent polymer concentration typically achieved only about 70% of the injected concentration upon initial arrival at the end of the core. Subsequently, the effluent polymer concentrations gradually increased

("tailed") over the course of many pore volumes before finally reaching the injected polymer concentration (see the green curve of Figure 1). From a practical viewpoint, this behavior means that polymer retention (at Milne Point) will not delay propagation of the polymer bank (and consequently, the displaced oil bank), but the mobility ratio and efficiency of oil displacement will be less than if no polymer retention occurred. (Although inaccessible pore volume, *IAPV*, can easily be incorporated into the calculations associated with Figure 1, they were intentionally not included here for reasons that will be detailed in the literature review—basically because *IAPV* is zero for these floods in permeable sand and rock.)

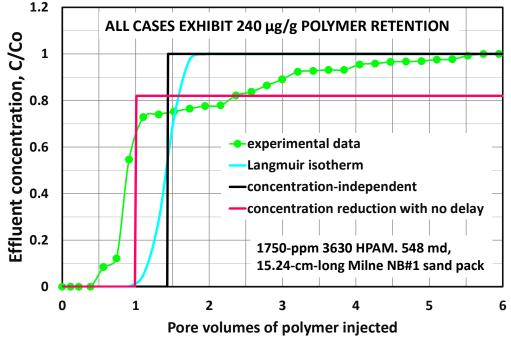


Figure 1—Various forms of the polymer retention function.

Use of three-independent methods of polymer detection demonstrated that the "tailing" phenomenon was not an experimental artifact (Wang et al. 2020, Seright and Wang 2022). Over practical ranges of conditions found in the field, the "tailing" effect was not sensitive to flow rate, polymer concentration, polymer molecular weight (Mw), core length, core permeability, core heterogeneity, or whether the core was preserved, native state, cleaned of oil, or cleaned and re-saturated with oil, or cleaned, re-saturated, and aged with oil. Illite was identified as the mineral that was primarily responsible for the "tailing" phenomenon in Milne Point core material. The effect was not noted in bead packs that excluded illite, but did include dolomite, limestone, siderite, pyrite, chlorite, montmorillonite, or calcium sulfate. All of the previous work was performed using HPAMs in "Milne Point Injection water", which contained 2435-ppm total dissolved solids (TDS), including 128-ppm calcium and 11-ppm magnesium. The current work expands the study of the "tailing" phenomenon to include salinities from 2400-to 27600-ppm TDS, divalent cation concentrations from 0 to 6000-ppm, and ATBS content of the polymer from 0 to 25%. We also examined the effect of degree of hydrolysis/anionicity of the polymer (from 10 to 30%). We further examined the tailing effect in presence of kaolinite, dolomite, and limestone.

Prior to reporting our experimental results, there is value in reviewing important previous reports concerning polymer retention and inaccessible pore volume (*IAPV*) in the petroleum literature. Our review notes a reasonable consensus of views about trends for polymer retention. However, we point out serious discrepancies on the topic of *IAPV*.

Polymer Retention in the Petroleum Literature

Forms of the Retention Function. A number of different forms have been assumed for the polymer

retention function. Figure 1 plots predictions for the various cases, where the total retention is fixed at 240 $\mu g/g$. For each case, Figure 1 plots the predicted effluent polymer concentration versus pore volumes (PV) of polymer injected into a linear core. In fractional-flow calculations, polymer retention is assumed to be a fixed value (Green and Willhite 1998). The black curve in Figure 1 shows the predicted behavior for this case. With a polymer retention value of 240 μ g/g, effluent polymer concentration remains at zero until 1.44 PV of polymer is injected; then the effluent concentration abruptly increases to the injected value. Thus, retention delays propagation of the polymer bank (and the displaced oil bank), but after polymer breakthrough, the effluent reaches the full concentration and viscosity (as was injected). Others (Surtek 2020) assume that polymer retention causes no delay in polymer propagation, but immediately reduces the polymer concentration and viscosity. This case is shown by the red curve in Figure 1. This case predicts no delay in the development and movement of an oil bank from polymer flooding, but the polymer is less efficient in displacing the oil (because the polymer viscosity is lower). Most chemical flooding simulators assume that the Langmuir isotherm is valid (Satter et al. 1980; Vossoughi et al. 1984; Camilleri et al. 1987; Yuan et al. 2010; Dang et al. 2011). The Langmuir isotherm assumes that retention is zero at zero polymer concentration, but rises linearly with concentration until reaching the maximum value (240 μ g/g in our example). This case is illustrated by the blue curve in Figure 1. As with the assumption of concentration-independent retention (i.e., for fractional flow calculations), the Langmuir isotherm predicts a delay in propagation of the polymer bank (in proportion to the retention value), but once breakthrough occurs, effluent polymer concentration rises rapidly to the injected value. The Langmuir isotherm forecasts a more dispersed polymer front than is predicted by the concentration-independent case. For comparison, the green curve in Figure 1 shows actual effluent polymer concentrations from a dynamic retention experiment in Milne Point core material (Wang et al. 2020; Seright and Wang 2022).

Effect of Permeability. Table 1 summaries the effects of many factors, as reported in recent literature. This table includes a reference to Table 1 of Manichand and Seright (2014), which summaries similar information for literature before 2014. Many people reported that polymer retention increases with decreased permeability, especially in rock with permeability less than 100 md (Jewett and Schurz 1970; Jennings et al. 1971; Hirasaki and Pope 1974; Vela et al. 1976; Zaitoun and Kohler 1987, 1988; Huh et al. 1990; Seright 1992). Also, many previous researchers (Szabo 1975, 1979; Dominguez and Willhite 1977; Huh et al. 1990) suggested that retention is dominated by mechanical entrapment in low-permeability rock (<130 md), while adsorption primarily dictates retention in moderate-to-high permeability sand and rock. These suggestions make sense since the dimensions (typically 0.1-0.5 µm radius, depending on Mw and salinity) of high-Mw EOR polymers could approach the size of pore throats in low-permeability rock or minerals (Sorbie 1991; Jouenne and Levache 2020). Although Ghosh et al. (2021) and Song et al. (2022) noted that polymer flooding could be feasible in less-permeable reservoirs, the vast majority of recent polymer floods are applied in sands or sandstones with an average permeability above 500 md [Daqing, Shengli, Bohai Bay, Mangala, Baghyam, Pelican Lake, Cactus Lake, Seal, Mooney, Rapdan, Milne Point, Captain, Matzen, Patos Marinza, Bockstedt, Dalia, Marmul, Tambaredjo, Palogrande, Kalamkas, Diadema, Grimbeek, Los Perales, Rayoso, El Corcobo] (Sagyndikov et al. 2022a). X-ray computed microtomography of 470-md sandstone revealed that pores are highly connected, and 98% of the pores have an effective diameter greater than 26 µm and a pore throat diameter greater than 6.7 µm (Seright et al. 2006, 2009). Consequently, mechanical entrapment of polymer is not anticipated to be significant in most polymer floods with average permeability greater than 500 md (Maerker 1973; Huh et al. 1990; Zhang and Seright 2015). Of course, polymer solutions must be fully dissolved before injection into reservoir rock—otherwise, the undissolved polymer could be removed by filtration at the injection sand face. For previous studies in Milne Point core material using an 18-million-g/mol HPAM (Flopaam 3630S) in 2435-ppm TDS water, we noted no correlation between polymer retention and permeability between 15 md and 10 darcies (Dandekar et al. 2021).

MINERALOGY: Clay and high surface-area minerals are very impo	ortant.	
For quartz or clean outcrop sands/sandstones, HPAM retention is	Pre-2014 literature review in Manichand & Seright	
low (typically <50 μg/g) if permeability is >100 md and temperature is not high (<60°C).	(2014).	
HPAM retention is high (339-8000 μ g/g) on kaolinite. Tailing phenomenon observed.	Pre-2014 literature review in Manichand & Seright (2014), Seright & Wang (2022).	
HPAM retention is high (~1100 μg/g) on illite. Tailing phenomenon observed.	Seright & Wang (2022).	
HPAM retention is moderate (<100 μ g/g) on carbonate and dolomite	Pre-2014 literature review in Manichand & Seright	
if permeability is >100 md and temperature is not high (<60°C).	(2014), Wan and Seright (2017), Seright & Wang (2022).	
HPAM retention on iron minerals (e.g., siderite) is high (>545 μ g/g).	Pre-2014 literature review in Manichand & Seright (2014), Wan and Seright (2017), Seright & Wang (2022).	
PERMEABILITY: Very important below 100 md. Less important ab	oove 200 md.	
Retention increases substantially with decreasing permeability	Pre-2014 literature review in Manichand & Seright	
below 100 md (depending on polymer Mw). Retention tends to be fairly independent of permeability above 200 md.	(2014), Dandekar et al. (2021).	
OIL SATURATION and WETTABILITY: Mixed but generally moder	ate effect.	
For HPAM, retention with a S_{or} may be less (as much as half), the	Pre-2014 literature review in Manichand & Seright	
same, or greater than retention without oil. Wettability has not been shown to have a definitive effect. Applies to both sandstones and carbonates.	(2014), Masalmeh et al. (2019), (Wang et al. 2020, 2021), Alfazazi et al. (2021), Sebastian et al. (2022), Song et al. (2022), Seright & Wang (2022).	
Only one unambiguous case showed that an oil saturation dramatically reduced HPAM retention in a carbonate core. A second report also claimed this with sands but is arguable.	Souayeh et al. (2022), Wever et al. (2018).	
POLYMER CONCENTRATION: Depends on concentration regime		
Most studies show little dependence of retention on polymer concentration, but have examined a limited concentration range. Over a wide range of concentration, HPAM retention on Berea was constant and low ($\sim 20 \ \mu g/g$) below 1000 ppm and constant and higher ($\sim 200 \ \mu g/g$) above 100 ppm. Most studies were performed with sands or sandstones.	Pre-2014 literature review in Manichand & Seright (2014)	
POLYMER Mw: May be complex.	I	
Most previous studies indicate that HPAM Mw primarily is a factor for polymer retention in low-permeability rock.	Pre-2014 literature review in Manichand & Seright (2014)	
HPAM Mw had a minor impact on retention on illite.	Seright and Wang (2022)	
Two papers suggest retention on carbonates may be reduced as Mw increases.	Dupuis et al. (2017), Souayeh et al. (2022)	
HPAM DEGREE OF HYDROLYSIS: Conflicting message but gener	rally of minor importance.	
All but one previous paper showed minor effect of degree of	Pre-2014 literature review in Manichand & Seright	
hydrolysis on HPAM retention on sandstones Vast majority of previous studies performed with HPAM on sandstones.	(2014), this work.	
SALINITY AND DIVALENT ION CONTENT: Monovalent ions have		
Monovalent ions have little effect but divalent cations have a major effect. Most studies used HPAM on sands/sandstones at low temperature (<60°C).	Pre-2014 literature review in Manichand & Seright (2014), this work.	
ATBS CONTENT: ATBS can substantially reduce retention but re		
Many previous studies indicate that incorporating some level of ATBS into HPAM reduces retention (for sands, illite, and carbonates at low temperature), but the reasons are not clear.	Pre-2014 literature review in Manichand & Seright (2014), Beteta et al. (2021), Sebastian et al. (2022), Sone et al. (2022), this work.	
TEMPERATURE: Few studies have examined this variable.		
Studies of various synthetic polymers in hard brines at high temperatures (>70°C) in carbonates show varied but generally high retention (84-911 μg/g).	Masalmeh et al. (2019), (Wang et al. 2020, 2021), Alfazazi et al. (2021), Seright et al. (2021), Sebastian et al. (2022), Song et al. (2022).	
Lab and field data (at Mangala) suggest that hydrolysis and precipitation may accentuate HPAM retention at elevated temperature (>65°C).	Shankar et al. (2022).	

Effect of Polymer Charge, Salinity, Divalent Ion Content, and Alternative Monomer Units. Some have suggested that polymer adsorption should decrease with increased degree of hydrolysis for HPAM and with decreased salinity (Smith 1970). The logic behind this suggestion was that negatively charged rock surfaces should repel negatively charged polymers. Increased salinity should screen this repulsion and therefore increase polymer adsorption. MacWilliams et al. (1973) presented some evidence to support this view as HPAM degree of hydrolysis decreased from 15% to 2%. However, their work showed no significant effect on retention for degrees of hydrolysis between 25% and 75%. Martin and Sherwood (1975) did not find that polymer retention in Berea sandstone decreased as HPAM degree of hydrolysis increased from 0% to 15%. Meister et al. (1980) also found that polymer retention on Berea sandstone was about the same for 0% and 22% degree of hydrolysis. Our work in this paper will also indicate that HPAM retention (on illite) is not greatly sensitive to degree of hydrolysis between 10% and 30%.

At low to moderate salinities, most previous researchers found that HPAM retention was not sensitive to monovalent ion content of the water. Martin et al. (1983) found similar HPAM retention on Berea sandstone between 0.1% and 2% NaCl. Mungan (1969) did not observe a consistent difference in HPAM adsorption in distilled water versus in 2% NaCl. Chiappa et al. (1999) found polymer adsorption on quartzite was nearly independent of salinity between 0% and 13% KCl. Smith (1970) reported a modest dependence of HPAM retention on silica for NaCl concentrations below 3%. However, he observed dramatically higher retention above 10% NaCl. Chauveteau et al. (1987) also reported that HPAM adsorption on kaolinite was four times greater with 24% NaCl than with 0.2% NaCl. We wonder if the high retention observed at very high salinities might be related to HPAM solubility/cloud point, rather than the charge repulsion arguments. If charge repulsion was the dominant factor, one would expect the greatest variation of polymer retention should occur at the lowest salinities. In reality, the greatest retention variations in clastic cores have been observed at the highest salinities (Smith 1970). Interestingly, in Indiana limestone cores, Souayeh et al. (2022) reported that retention of an ATBS polymer was 2.5 times greater with a salinity of 0.196% TDS than with a salinity of 19.6% TDS (using the same ratio of monovalent to divalent cations).

Chiappa et al. (1999) found that polymer adsorption on quartzite was substantially higher with 8% CaCl₂ in the brine versus when no CaCl₂ was present. Our work in this paper will reveal that HPAM retention on illite is influenced dramatically more by divalent cations than monovalent cations.

Vermolen et al. (2011), Skauge (2013), and Beteta et al. (2021) reported that incorporation of n-vinyl pyrrolidone or sulfonate can substantially reduce HPAM retention. In this paper, evidence will be presented to support this finding. In carbonate cores with less than 50 md, Song et al. (2022) reported much lower retention for ATBS-PAM copolymer (with 32% ATBS) than for HPAM. Sebastian et al. (2022) reported low-modest retention values (24-56 μ g/g) for an ATBS polymer (SNF SAV10) in ~250-md Indiana limestone cores (at 25°C) over a very broad range of salinity (425-ppm to 167,114-ppm TDS). Of course, incorporation of ATBS into the polymer will increase the polymer price to some extent.

Effect of Oil Saturation and Wettability. Intuitively, one might expect polymer retention to be lower (perhaps even radically lower) when oil is present during the retention measurement than when no oil is present (because of oil restricting polymer access to the rock surface) (Smith 1970; Dean et al. 2022). Further, one might expect water-wet rock to exhibit higher polymer adsorption than oil-wet rock. However, most researchers reported only a modest effect of oil presence on polymer retention— sometimes modestly lower (e.g., as much as half) than with no oil (Szabo 1975; Kolodziej 1988; Chiappa et al. 1991; Masalmeh et al. 2019; Wang et al. 2022; Wang et al. 2021; Seright and Wang 2022; Song et al. 2022; Alfazazi et al. 2021; Sebastian et al. 2022), sometimes higher (Broseta et al. 1990; Wang et al. 2021; Seright and Wang 2022; Song et al. 2022). As an interesting exception, Wever et al. (2018) found a case where retention on sand from an Oman reservoir was ten times greater without oil than in the presence of oil. However, this case is clouded because the core without oil had substantially lower permeability than that with oil. Souayeh et al. (2022) reported a case where retention of an ATBS

6

polymer (SAV10) in ~250-md carbonate cores with residual oil was 16% of that with no residual oil. Over the course of 30 core experiments with Milne Point core material, we found no clear relation between HPAM retention and wettability or the presence/absence of oil (Wang et al. 2020, Seright and Wang 2022). One possible explanation for why retention is not greatly affected by the presence of oil is that polymer adsorption increases the water-wet character of rock (Zaitoun and Kohler 1987,1988; AlSofi et al. 2019; Li et al. 2020; Souayeh et al. 2022). As in other chemical flooding processes, added chemicals may release oil that was previously adsorbed to the rock surfaces—thus increasing the fraction of the rock that directly contacts the aqueous phase. We acknowledge that most previous work was performed with sands and sandstones. More work is needed to establish trends in carbonates.

Effects of Clay Content, Carbonates, Iron. Several authors reported PAM, HPAM, and xanthan retention values on kaolinite, with values ranging from 339 to 16,900 μ g/g (Meister et al. 1980; Chauveteau et al. 1987; Hughes et al. 1990). During one experiment with 9% kaolinite in 200- μ m glass beads, Seright and Wang (2022) found 845 μ g of HPAM retained per gram of kaolinite. For comparison, our previous work with illite in 200- μ m bead packs (16 separate experiments with illite fractions ranging from 4.5% to 36%) yielded average HPAM retention values on illite around 1100 μ g/g (Seright and Wang, 2022). We found that experiments with pure clay were difficult to assess because their low permeability (<1 md) led to severe mechanical entrapment of the polymer and subsequent extremely high retention values during flooding experiments. These high values would not be representative of polymer retention where the clay comprised a modest fraction of the reservoir rock. We suspect that this issue may have contributed to the extremely high retention values (>10,000 μ g/g) reported by some authors with pure clays (Hughes et al. 1990; Chiappa et al. 1999). This point may also be relevant to a report of 15,600 μ g/g retention in siderite (FeCO₃) by Hughes et al. (1990). In a bead pack with 9% siderite, we found HPAM retention to be only 545 μ g/g, when retention was expressed as polymer retention per gram of siderite present.

At low temperatures (e.g., 25° C) in brines with low salinity, most reports of polymer retention on carbonates or in carbonate (dolomite or calcium carbonate) cores or packs indicate modest HPAM retention values (typically 100 µg/g or less) (Szabo 1979; Meister et al. 1980; Wan and Seright 2017; Seright and Wang 2022). At higher temperatures (60° -130°C) in high-salinity, high-hardness brines, retention of synthetic polymers (especially containing ATBS or NVP) in carbonate cores varied over a wide range—from 84 to 911 µg/g, with values from 200-300 µg/g being most common (Gaillard et al. 2014; Alfazazi et al. 2019; Masalmeh et al. 2019; AlSofi et al. 2017; Seright et al. 2021; Song et al. 2022). More work is needed to sort out the effects of temperature on polymer retention for sands, carbonates, and other minerals. We note the work of Shankar et al. (2022) who convincingly demonstrated substantial retention of HPAM through hydrolysis and precipitation, associated with prolonged contact with divalent cations during propagation through the Mangala reservoir at 65-74°C. It is conceivable that this mechanism may have contributed to some of the high retention measurements reported by others in hard brine at elevated temperatures (in either carbonates or sandstones).

Effects of Polymer Concentration and Mw. The Langmuir isotherm assumes that polymer retention increases linearly with increased polymer concentration at low values, but plateaus at a fixed value at higher concentrations. Most polymer-flood simulators assume this behavior (Satter et al. 1980; Vossoughi et al. 1984; Camilleri et al. 1987; Yuan et al. 2010; Dang et al. 2011), but only Szabo (1975, 1979) presented experimental data to support it. Most others report a weak (or no significant) dependence of retention on polymer concentration (Green and Willhite 1998; Zitha et al. 1998; Zheng et al. 2000; Friedmann 1986; Huang and Sorbie 1993). During experiments with HPAM concentrations ranging from 10 to 6000 ppm, Zhang and Seright (2014) reported three regimes of retention behavior: (1) relatively fixed and low retention at low polymer concentrations (e.g., ~20 μ g/g between 10 and 100 ppm), (2) increasing retention at intermediate HPAM concentrations (e.g., rising to ~200 μ g/g between 100 and 1000 ppm), and (3) relatively high and fixed retention at high HPAM concentrations. Ferreira and Moreno

(2020) reported similar behavior. Wang et al. (2020) reported that HPAM retention was insensitive to polymer concentration and molecular weight in Milne Point core material. In studies with 9% illite in bead packs, Seright and Wang (2022) also found little dependence of retention of HPAM polymer concentration and Mw, except at very low values (i.e., 200-ppm polymer or <2.7 million g/mol Mw).

Concerning effect of polymer Mw on retention in sandstones, many authors suggest that mechanical entrapment may substantially increase polymer retention as polymer Mw increases (Jewett and Schurz 1970; Jennings et al. 1971; Manichand and Seright 2014). In contrast, in carbonate cores over a limited range of polymer Mw values, Dupuis et al. (2017) and Souayeh et al. (2022) suggested that polymer adsorption could actually decrease with increased Mw. Much more work is needed for retention in carbonates to clarify any differences in behavior between sandstones and carbonates.

Effect of Flow Rate. As mentioned in the Introduction, Wang et al. (2020) and Seright and Wang (2022) reported a pronounced "tailing" phenomenon associated with HPAM retention during studies involving core material associated with the Milne Point polymer flood. In particular, effluent polymer concentrations arrived at the core outlet at a time indicating little or no polymer retention, then rapidly rose to about 70% of the injected concentration (Figure 1). Thereafter, the effluent HPAM concentration gradually increased ("tailed") up to reach the injected concentration over the course of many pore volumes. Illite was identified as the mineral that was primarily responsible for this phenomenon (Seright and Wang 2022). A reasonable guess is that diffusion or dispersion might be responsible for the effect. For perspective, diffusion is estimated to allow movement to translate at about 1 cm/d for small molecules (like our iodide tracer) and about 0.03 cm/d for our HPAM (Seright 1991). The influence of rate effects was extensively investigated in Wang et al. (2020) and Seright and Wang (2022) by performing identical dynamic retention experiments but with different rates—ranging from 0.31 to 12.4 ft/d (Darcy velocity). They found that rate had no discernable effect on the initial polymer breakthrough volume or the ultimate volume to reach the injected concentration. However, between 1 and 2.5 PV, effluent HPAM concentrations rose to higher values with increased rate—resulting in decreased polymer retention with increased rate (i.e., $152 \mu g/g$ at 0.31 ft/d to 99 μ g/g at 12.4 ft/d). Rate had no discernable effect on effluent concentrations associated with the potassium iodide tracer used in these experiments. These results imply that polymer diffusion (and time of exposure) had a modest effect on the HPAM-illite interaction. Seright and Wang (2022) further explored this possibility by varying HPAM Mw (from 0.1 to 18 million g/mol), HPAM concentration (from 200 to 1750 ppm), and core length (from 15.24 to 61 cm). Many different mechanisms were considered to explain the results. Several mechanisms that could not explain the results were (1) HPAM imbibition into the clay, (2) inaccessible pore volume arguments, and (3) flocculation (Seright and Wang 2022). A correlation was developed that accounted well for all polymer propagation data using Flopaam 3630S (Mw=18 million g/mol) in packs with 9% illite—including polymer concentrations from 200 to 1750 ppm, Darcy velocities from 0.31 to 12.4 ft/d, core lengths from 15.24 to 61 cm, and illite with different particle sizes. This correlation introduced an exposure parameter, Lp that is defined by Eq. 1:

$$Lp = (t - t_{bt}) u C^{0.5}....(1)$$

where, *t* is time since the start of polymer injection (seconds), t_{bt} is the time of first polymer arrival at the end of the core (seconds), *u* is Darcy velocity (cm/s), and *C* is injected polymer concentration (weight fraction). The units for *Lp* are cm-(wt. fraction)^{0.5}. The effluent polymer concentration, relative to the injected value, *C/Co*, was predicted quite well using Eq. 2.

 $C/Co = 1 - 0.7 e^{-Lp/0.03} - 0.3 e^{-Lp/0.25}$(2)

To rationalize this correlation, we suggested that polymer retention depends on the total time $(t - t_{bt})$ of polymer exposure to illite. This time difference is multiplied by the injection rate, u, to reflect that slow rates cause longer exposure times for a given fluid element. This product is then multiplied by the square

8

root of polymer concentration. One might anticipate that lower HPAM concentrations could show reduced reaction rates. However, the source of the dependence on the square root of concentration is not obvious.

In Eq. 2, the two exponential terms suggest that two exposure-dependent processes occurred at the same time. The middle term reveals that \sim 70% of the concentration change was due to a relatively short process (with an exposure constant of 0.03), while the third term indicates that \sim 30% of the concentration change was ascribed to the longer process (with an exposure constant of 0.25). Although the correlation expressed in Eq. 2 describes the retention data extremely well, it does not identify the detailed mechanism behind the correlation. Thus, we felt that additional studies were needed—as pursued during the experimental work associated with the current paper.

Summary. As a summary of important view concerning polymer retention, we note the following consensus. First. polymer retention can increase greatly with increased divalent ion content in the brine. Second, monovalent ion content has little effect on polymer retention, except possibly at very high salinities. Third, depending on polymer Mw, mechanical entrapment can substantially increase polymer retention as permeability decreases, especially in low-permeability sandstones. However, in reservoirs with average permeabilities above 500 md (which comprises the vast majority of existing polymer floods), mechanical entrapment is not significant. Fourth, considerable interest has occurred recently for polymer flooding applications in carbonate reservoirs, which tend to have lower-permeabilities and sometimes multimodal pore-size distributions. Fifth, although many authors reported polymer retention to be modestly lower (by as much as half) with oil present versus without, many other cases were noted where polymer retention was the same or greater without oil present versus with. Only two cases were noted (one in a carbonate core, another in sands) where polymer retention was dramatically lower (i.e., 6-10 times lower) with oil present versus without. Sixth, incorporation of some ATBS into HPAM-type polymers can dramatically lower retention. Seventh, HPAM degree of hydrolysis has only a minor effect on polymer retention. Finally, any reported that retention is fairly insensitive to polymer concentration under most EOR flooding conditions. Two authors (who examined retention over a wide concentration range) reported low (but fixed) retention values at low concentrations, a notably higher (but fixed) values at higher concentrations, with a transition in retention values in between. Again, we emphasize that most previous work was performed with sands and sandstones, so some of the above-mentioned observations may need to be qualified as more work is done with carbonates.

Inaccessible Pore Volume (IAPV) in the Petroleum Literature

Inconsistency of Previous Reports. Inaccessible pore volume is expected to accelerate polymer flow through porous rock (relative to the rate of solvent propagation) because large polymer molecules cannot penetrate into all pore space that is available to the solvent (Dawson and Lantz 1972). In contrast to the relative consensus on findings and beliefs regarding polymer retention, inaccessible pore volume reports and beliefs are plagued by serious inconsistencies. The importance of excluded volume effects in chromatography is not doubted here. Further, it makes sense that low-permeability rocks may possess a significant fraction of pores that are not accessible by high-Mw polymers, especially carbonates that have a bimodal pore size distribution. As an example, Souayeh et al. (2022) reported IAPV values up to 68% in 200-300-md Indiana limestone where 56% of the pores were smaller than 1 µm. As an interesting contrast, Song et al. 2022 reported IAPV values were only 0-11% in Edwards Yellow limestone cores with less than 50 md, but with 90% of the pore throats between 1 and 10 µm. Even in significantly more permeable rock and sand, critical inconsistencies exist concerning IAPV in the petroleum literature. Manichand and Seright (2014) extensively reviewed prior literature and noted no correlation between IAPV and permeability or polymer molecular weight. Further, they noted that X-ray computed microtomography and other data showing that virtually all pores in moderated-to-high-permeability (i.e., greater than 500 md) rock and sand should be quite accessible to typical HPAM molecules (Seright et al. 2006, 2009). They suggested that experimental challenges associated with measurement of IAPV might be responsible for the literature inconsistencies, especially in moderate-to-high-permeability rock and sand. Gilman and MacMillan (1987) also pointed out that caution must be exercised when translating observed polymer breakthrough times to *IAPV* values if heterogeneities exist in the porous media. Wang et al. (2020) demonstrated that *IAPV* values will appear misleadingly high if not enough brine is flushed through the core after the first polymer slug of a dynamic retention experiment in a core. Curiously, even today, researchers rarely report how much brine was flushed between the polymer banks in these experiments. Most who did report the brine volume flushed stated 10 PV or less (Manichand and Seright 2014).

Akbari et al. (2019) extensively reviewed methods for assessing IAPV. They concluded that the best method for determination of IAPV was the double tracer-laden polymer method (of Lotsch et al. 1985). In this method, a bank of polymer solution is injected into a core or sand pack with a tracer. After the effluent concentrations for both polymer and tracer reach the injected concentrations, many pore volumes (e.g., >100) of brine must be injected to displace all mobile polymer and tracer. Subsequently, a second bank of polymer solution is injected with the tracer. Polymer retention and inaccessible pore volume are assessed only using the front part of the effluent curves during the two injection stages, thereby eliminating the problems and uncertainties associated with viscous fingering and extended production of lowconcentration fluids. Inaccessible pore volume (IAPV) is determined during the second injection cycle from the difference in area between the polymer breakout curve and the tracer breakout curve. Although Akbari et al. (2019) provided an excellent review, three critical concepts were missing or not sufficiently emphasized from their considerations. The first was that many pore volumes (e.g., ~100 or more) of brine must be flushed after the first polymer bank. If only ~10 PV of brine are flushed, viscous fingering will leave behind a substantial amount of non-adsorbed polymer that will be misinterpreted as *IAPV* during the subsequent polymer flush (as discussed extensively in Wang et al. 2020). Second, they did not consider the clear inconsistencies (of no relation between IAPV and permeability/pore-size or Mw) in previous literature reports (as discussed in Manichand and Seright 2014). Third, they advocated flawed depletionlayer concepts without a critical analysis of the basis of those concepts, as presented in the petroleum literature. That point will be amplified in the next paragraph.

Critic of the "Depletion Layer" Concept. Some argued that a "depletion layer" contributes to the inaccessible pore volume (Chauveteau 1981; Sorbie 1991; Stavland et al. 2010; Akbari et al. 2018; Skauge et al. 2021; Dean et al. 2022). To explain, if the polymer does not adsorb onto the rock surface, the center of mass for a large polymer molecule may not approach the rock surface as closely as a small solvent molecule or ion. Consequently, the fluid closest to the rock is depleted of polymer and has a lower viscosity than fluid in the center of the pore. Because the depleted layer is accessible to the solvent but not to the polymer, the polymer can propagate through porous media more rapidly than the solvent. Akbari et al. (2019) distinguished this depletion layer volume as "excluded pore volume" or *EPV*, which they advocate is a part of the total inaccessible pore volume in a porous medium.

The depletion-layer concept loses credibility if polymers adsorb onto the rock surface. Advocates of the depletion layer argue that the adsorbed polymer layer simply moves the effective surface out towards the flow stream. However, adsorbed polymer is not a smooth, hard layer, like a rock surface. It is fuzzy with polymer strands sticking out into the flow stream—on average about the diameter of a polymer molecule (de Gennes 1979).

Also, polymer concentrations in EOR applications are well above the critical overlap concentration, so the center of mass of a polymer molecule is not the appropriate basis for the depletion-layer thickness. Instead, the radius of an average overlap-polymer-blob segment (de Gennes 1979) should be used—a far smaller distance. Thus, one would expect that if measurements of *IAPV* could be made precisely, *IAPV* (especially due to a depletion layer) should decrease with increased polymer concentration. Liauh *et al.* (1979) argued that even with the maximum possible depletion layer, hydrodynamic exclusion could not provide an *IAPV* more than 9%.

The most concerning aspect of the depletion-layer or *EPV* concept is the method by which it was measured and reported in the petroleum literature. Advocates of the depletion-layer effects flush water

through the core after polymer injection to determine the permeability reduction or residual resistance factor (Chauveteau 1981; Sorbie 1991; Stavland et al. 2010; Skauge et al. 2021). Typically, they do not specify how much water was flushed. Since they often observed relatively high residual resistance factors, we suspect that they often did not displace all of the mobile (non-adsorbed) polymer. Seright (2017) demonstrated that over 100 PV of brine flush may be needed to achieve a true residual resistance factor. The resistance factor during polymer injection is then divided by the residual resistance factor to determine the apparent polymer viscosity in porous media and/or IAPV/EPV. Unfortunately, several experimental factors can lead to incorrect measurement of high residual resistance factors, which in turn, lead to calculation of unexpectedly low apparent polymer viscosities in porous media and excessively large depletion layers. These factors could include insufficient brine flushed through the core before recording the brine mobility, face plugging during brine injection, air injection, or any other factor that causes an excess pressure drop during measurement of post-polymer brine mobility. The bottom line is that it is doubtful that a significant region exists in moderate to large pores where polymer can't reach-i.e., there is no significant depletion layer. Previous measurements of depletion layers and significant IAPV values in moderate-high-permeability sand and rock may be an experimental artifact. As mentioned in several publications, the conservative and most appropriate assumption for IAPV values is zero in moderate-highpermeability rock (Manichand and Seright 2014; Seright 2017; Wang et al. 2020; Sagyndikov et al. 2022b).

Other *IAPV* **Methods.** Fedorov et al. (2021) proposed a mathematical method (based on the theory of multicomponent transport in porous media) for determining polymer adsorption-retention constants and *IAPV*. However, there are concerns about how viscous fingering affects the validity of this method.

Dean et al. (2022) advocated the method of Shook et al. (2009) to determine IAPV. Recognizing the problem of water viscous fingering in the method of Lotsch et al. (1985), Dean et al. (2022) and Shook et al. (2009) proposed injecting a bank with moderate polymer concentration/viscosity, followed by a bank with higher polymer concentration/viscosity. Each polymer bank must be of sufficient size that the effluent concentration reaches the injected polymer concentration. After normalizing the baselines for the two banks, IAPV determined by the second-(high-concentration)-bank polymer breakout curve. The method assumes that polymer retention and IAPV are not sensitive to polymer concentration. The method appears very promising in its simplicity and avoidance of viscous-fingering issues that plague other methods of IAPV determination. However, substantially more testing of this method is needed before acceptance. At present, we are only aware of one published test (Dean et al. 2022), and the permeability and character of the rock were not specified. Measuring IAPV is very time consuming and results may not be very accurate. Even for the method proposed by Dean et al., there is an inherent simplifying assumption that the first bank is dominated by adsorption and the second by IAPV. We understand that simulators are tempted to use history matching of corefloods and field projects as an easy method to estimate IAPV and other parameters. However, because multiple adjustable parameters are involved during these history matches, the solutions are often not unique, and we urge caution when using history matching. If the parameters obtained from the history match are unusual (e.g., high IAPV values or high permeability-reduction values), independent experiments should be performed before accepting these parameters.

Summary. In contrast to the case for polymer retention, a review of inaccessible pore volume (*IAPV*) in the petroleum literature reveals serious discrepancies. Contrary to expectations, petroleum literature reports of *IAPV* do not reveal a trend where *IAPV* increases with increased polymer Mw or decreased rock permeability. Further, wide variations in *IAPV* values have been reported under a given set of conditions. Measurements can substantially overestimate *IAPV* if not enough brine is flushed (e.g., ~100 PV) between the first and second polymer slugs in the *IAPV* determination. Many previous measurements used only 5-10 PV of brine flush, while most others did not report how much brine was flushed. This situation may be largely responsible for the inconsistencies associated with previous *IAPV* reports/observations. At a minimum, future *IAPV* reports should include the brine flush volume to be credible. For most existing

polymer floods, where average permeability is greater than 500-md (in sands or sandstones), *IAPV* should be effectively zero—especially considering the ratio of polymer size in solution relative to the size of pore throats and pore bodies. Consequently, when designing a polymer flood in reservoirs with moderate to high permeabilities (>500 md), *IAPV* should be assumed to be zero. In low-permeability rock—especially carbonates, *IAPV* is expected to be more important.

Materials and Methods

In our experimental work, we examine how various factors affect polymer retention under conditions associated with the Milne Point polymer flood. As mentioned earlier, many factors were covered in our previous work (Wang et al. 2020; Seright and Wang 2022). That previous work noted that the clay, illite, dominated polymer retention behavior at Milne Point and that bead packs containing illite were useful in studying retention in a reproducible manner. The current paper expands previous work to explore the effects of salinity, hardness, degree of HPAM hydrolysis, and polymer ATBS content on retention behavior.

Details of the materials and methods used in this work can be found in Wang et al. (2020) and Seright and Wang (2022). Here, we summarize the main points of our experimental methods. Dynamic polymer retention studies were performed in sand packs that where 15.24-cm long and 2.54-cm in diameter. One case (in this particular work) contained native-state sand from the Schrader Bluff Nb formation, while the others used packs consisting of 91% (by weight) of 200-µm glass beads and 9% of a given mineral, such as illite, kaolinite, dolomite, calcium carbonate. A pack of the 200-µm glass beads by themselves (no added minerals) has a permeability of 7 Darcies. Pack preparation procedures were described in the two earlier publications. The packs were contained in a Hassler cell with 500-psi overburden pressure. Polymer solutions (in the brine specified in a given figure in this paper) contained 1750-ppm of a specified polymer and 20-ppm potassium iodide (as a water tracer). Each pack was saturated with brine (without KI tracer) before being flooded with ~10 PV of polymer solution at a Darcy velocity of 1.86 ft/d. New sand packs were used for each experiment (i.e., none were reused). All experiments were performed at room temperature (21°C). In the current experiments, the cores were completely water-saturated (i.e., no residual oil present). Table 2 summarizes the experimental conditions.

Temperature	21°C
Sand pack diameter	2.54 cm
Sand pack length	15.24 cm
Core confining pressure	500 psi
Oil saturation	0
Were packs reused?	No
Flood rate (Darcy velocity)	1.86 ft/d
Water tracer	20-ppm Kl
Polymer	1750-ppm Flopaam 3630S
HPAM Mw	18 million g/mol
Effluent collection increment	3-4 cm ³
Polymer detection method	Chemiluminescent nitrogen

Table 2—Summary of experimental conditions.

Effluent from packs was analyzed by several methods. Routinely, we monitored a water tracer (20-ppm potassium iodide) using a Genesys 2TM spectrophotometer at a wavelength of 230 nm. Effluent polymer concentration was monitored by three methods: total organic carbon, total nitrogen, and viscosity. For total organic carbon, a Shimadzu TOC-LTM was used. We recognize that this measurement might be influenced by the presence of any oil. Total nitrogen was measured using chemiluminescence with a Shimadzu TNM-LTM unit. Viscosity was measured at 7.3 s⁻¹ (25°C) using proRheo LS-300TM and/or Vilastic VETM rheometers. The previous measurements were made at 3-4 cm³ increments for each effluent sample. For most figures in this paper, effluent concentrations are reported relative to the injected values. Also, because nitrogen detection is the most reliable measure of polymer concentration in our case, all effluent polymer concentrations reported in this paper are based on that method.

Polymer retention values were determined from the area between the effluent tracer and polymer concentrations, as described in Wang et al. (2020) and Seright and Wang (2022). For reasons detailed in these previous publications, inaccessible pore volume was assumed to be zero (basically because the polymer molecules were small enough to access all of the relatively large pore throats and pore bodies in our high-permeability porous media). Thus, Eq. 3 (from Manichand and Seright, 2014) provides a means for the retention determination:

 $R_{pret} = \{ [\Sigma [(C_p/C_{po} * \Delta PV) - (C_t/C_{to} * \Delta PV)]] + IAPV \} * C_{po} *PV / M_{rock} \dots (3) \}$

where R_{pret} is polymer retention, C_p is effluent polymer concentration, C_{po} is injected polymer concentration, C_t is effluent tracer concentration, C_{to} is injected tracer concentration, PV is the volume in one pore volume, ΔPV is pore-volume increment, and M_{rock} is the rock mass in the sand pack.

Results

Effect of Salinity and Hardness for Polymer Retention on Illite. We examined the effect of salinity and hardness (divalent cation content) on polymer retention. These experiments used 1750-ppm Flopaam 3630S in packs with 9% illite. Polymer retention results are shown in Figure 2, while Figure 3 shows viscosity versus shear rate (determined using a Vilastic V-E rheometer). for the solutions examined. The solid black curve in Figure 2 illustrates the typical retention tailing phenomenon that we have observed previously in bead packs with 9% illite when the brine was our "Milne Point Injection brine" (composition indicated in the figure legend). The total polymer retention was 125 μ g/g when the brine contained 0.22% NaCl, 0.027% CaCl₂ and 0.0034% MgCl₂. The dashed black curve shows that similar tailing and retention were noted (114 μ g/g) for a similar salinity but with no magnesium (0.18% NaCl, 0.06% CaCl₂). When synthetic Milne Point formation brine was used (solid green curve: 2.56% NaCl, 0.065% CaCl₂, 0.11% MgCl₂), polymer retention was modestly greater (145 μ g/g)—even though salinity was about ten times greater and hardness was about six times greater than for the Milne Point injection brine case (solid black curve). The solid green curve exhibited about the same retention tail as the solid black curve, but a significant delay in polymer arrival was noted for the green curve, whereas the delay was not was seen for the solid black curve.

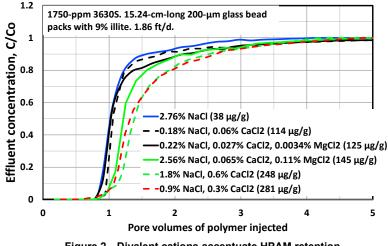


Figure 2—Divalent cations accentuate HPAM retention.

When using 2.76% NaCl with no divalent cations (the solid blue curve in Figure 2), polymer retention was much lower (38 μ g/g). Thus, it appears that much of the polymer retention on illite is tied to the presence of divalent cations. To further test this idea, experiments were performed using a brine with 1.8% NaCl and 0.6% CaCl₂ (dashed green curve in Figure 2). This case had roughly the same total salinity as the Milne Point formation brine (solid green curve) and the 2.76%-NaCl brine (solid blue curve), but the calcium content was much higher and a substantially greater polymer retention was seen (248 μ g/g). We tried to prepare polymer solutions with even higher calcium concentrations, but the HPAM would not dissolve fully in those brines. Another case was tested with 0.9% NaCl and 0.3% CaCl₂—leading to a polymer retention of 281 μ g/g (dashed red curve in Figure 2). For these last two cases, note that retention is higher primarily because of delay in arrival of the HPAM. The retention "tail" is not greatly different from most of the other cases in Figure 2. The overall conclusion here is that HPAM retention on illite is dominantly dictated by divalent ion content—much more so than salinity, injection rate, polymer concentration, polymer Mw, degree of hydrolysis, polymer solution viscosity, presence/absence of residual oil, or wettability state (from our previous studies: Wang et al. 2020; Seright and Wang 2022). In Milne Point injection brine, Seright and Wang (2022) demonstrated that retention in bead packs with 9% illite was not sensitive to viscosity or polymer concentration between 200- and 1750-ppm HPAM (3630S)—corresponding to viscosities (at 7.3 s⁻¹) between 4 and 45 cp.

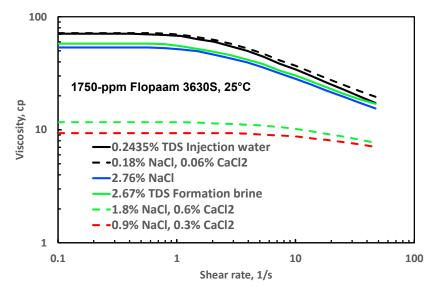


Figure 3—Viscosity versus shear rate for HPAM in various brines.

Effect of Polymer ATBS Content for Polymer Retention on Illite. We also examined the effect ATBS content on polymer retention on illite. ATBS is a monomer that is much more resistant to hydrolysis and precipitation than acrylamide and can impart substantial long-term stability to HPAM-type polymers (see Seright et al. 2021). A comparison of the solid blue and black curves in **Figure 4** reveals that inclusion of only 3-7% ATBS into HPAM dramatically reduced polymer retention on illite with Milne Point injection water (0.22% NaCl, 0.027% CaCl₂ and 0.0034% MgCl₂)—from 125 μ g/g for Flopaam 3630S to only 14 μ g/g for Flopaam 5205XV.

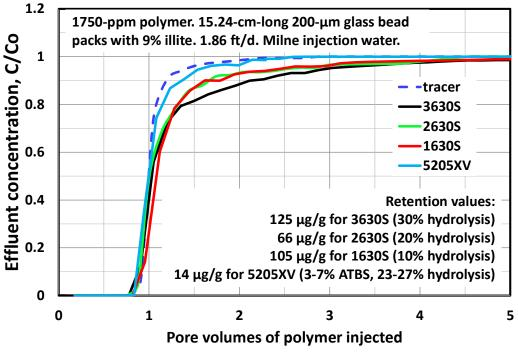


Figure 4—Polymer retention on illite using Milne injection water.

Based on our results in Figure 4, we performed additional studies to examine the effect of ATBS content on polymer retention on illite in brine with 1.8% NaCl and 0.6% CaCl₂. We guessed that any retention differences would be accentuated using this high-hardness brine. **Figure 5** confirms that polymer retention decreased substantially with increased ATBS content—from 248 μ g/g with Flopaam 3630S (0% ATBS) to 70 μ g/g with Flopaam 5205XV (3-7% ATBS) to only 3 μ g/g for AN125 (25% ATBS). These results suggest that polymer retention (at least on illite) could be dramatically reduced in hard brines by using a polymer with some ATBS in it. (For the various polymers, viscosities at 7.3 s⁻¹ were roughly 45 cp in Figure 4 and 11 cp in Figure 5.)

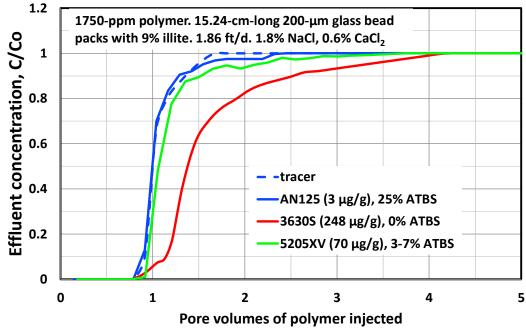


Figure 5-Effect of ATBS content on polymer retention with a hard brine.

Further confirmation is provided in **Figure 6**, which compares retention in Milne Point (Schrader Bluff) NB#1 sand for 1750-ppm SNF Flopaam 5205XV (3-7% ATBS) with the same concentration of Flopaam 3630S (0% ATBS). (Both solutions and experiments used Milne Point injection brine.) Polymer retention was effectively zero for Flopaam 5205XV but was 336 μ g/g for Flopaam 3630S.

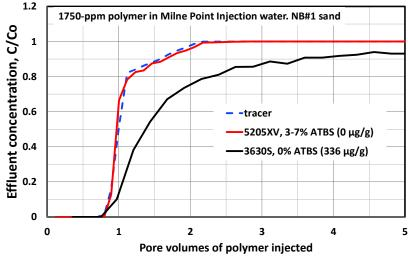


Figure 6—A small amount of ATBS reduces polymer retention in NB#1 sand.

Effect of Mineralogy on Polymer Retention in a High-Hardness Brine. Additional experiments were performed to examine the impact of other mineralogy (besides illite) on polymer retention. Again, 1750-ppm Flopaam 3630S was used. These studies focused on the high-hardness brine (1.8% NaCl, 0.6% CaCl₂) to accentuate differences in retention. All studies used 9% of the chosen mineral in 200-µm glass bead packs. Figure 7 provides the results. A comparison of the dashed and solid green curves reveals that kaolin exhibits the same behavior as illite (215 µg/g vs 248 µg/g total retention). Retention on 9% dolomite or 9% CaCO₃ exhibited similar behavior in that (1) total retention values (45 and 59 µg/g, respectively) were much less than on either 9% kaolin or illite (215 and 248 µg/g, respectively) and (2) retention tailing was far less evident than on kaolin or illite. Although the retention curves for dolomite (solid red curve) and CaCO₃ appear notably different in Figure 7, this occurred primarily because the water-tracer breakout curves were substantially different. The tracer (and polymer) curves for 9% CaCO₃ were more spread out than normal because the pack was more heterogeneous than normal for our bead-pack experiments.

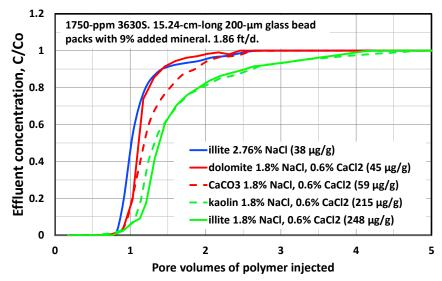


Figure 7—Impact of mineralogy on HPAM retention with a hard brine.

In summary, Figure 7 reveals that HPAM retention is significantly greater on kaolin and illite than on dolomite or limestone (CaCO₃). Also, consistent with our earlier studies (Seright and Wang 2022), the retention tailing effect occurs dominantly with kaolin and illite, rather than with other minerals.

Bridging Adsorption as a Proposed Mechanism

At this point, we suggest a mechanism to explain our observations in this paper, along with those made in Wang et al. (2020) and Seright and Wang (2023). As mentioned in the discussion associated with Eqs. 1 and 2, we earlier established a correlation to account for many of the previous findings. Eq. 2 indicates that two exposure-dependent exponential terms are needed to describe HPAM retention on illite, but the equation does not actually reveal a mechanism for the retention process. In this section, we propose bridging adsorption as a mechanism to explain our results. Bridging adsorption was introduced as a mechanism for HPAM retention by Zitha et al. (1998) and Zitha and Botermans (1998). They noted that flexible polymers in solution (like HPAM) adsorb onto grains in a serpentine fashion, as illustrated in Figure 8. In very permeability sands, as we commonly use, most pore-throat radii are too large (>5 μ m) for normal HPAM molecules (0.1 to 0.5 µm) to bridge. However, for very small pores associated with very low-permeability porous media, the inter-grain distance may be small enough to allow some polymer strands to bridge. Usually, EOR polymer solutions are well above the critical overlap concentration. However, the temporary entanglements of different polymer molecules do not constitute a bridge between grains. An adsorption bridge must involve a single polymer molecule. For our case where we have clay (e.g., illite) dispersed on sand or glass bead surfaces in a very permeable porous media, bridging adsorption could occur across the small clay pores or pore throats.

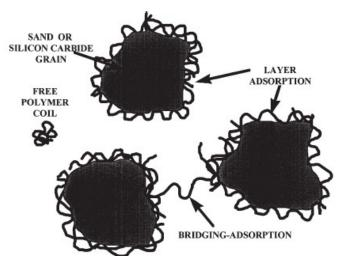
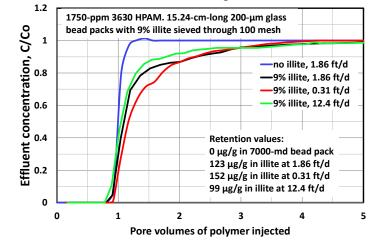


Figure 8—Illustration of the bridging-adsorption mechanism (from Zitha and Botermans 1998).

How well does this model explain our results? First, it accounts for existence of the "tailing" effect. The first exponential in Eq. 2 describes normal polymer adsorption on any surfaces present. The second exponential in Eq. 2 describes the retention "tail"—which in the bridging mechanism, would be the more gradual process of long high-Mw polymers attaching between clay grains. This concept is consistent with the observation that pressure drops across the cores always stabilized quickly during the retention experiments—i.e., pressure drops did not gradually increase as might be expected associated with the retention tail. (Some advocate that polymer retention is directly tied to an increase in pressure gradient during flow through cores.) Bridging adsorption of polymer between clay grains would not block flow along the main pore channels that dominate the permeability.

Also, the slight dependence on flow rate/time for the "tail" part of retention can be rationalized. Figure 9 (from Seright and Wang 2022) shows that between 1 and 2.5 PV, effluent polymer concentrations were lower for the lower flood rates. In this period, flooding at reduced rates may allow the bridging-mechanism



to remove more polymer from the solution than at the higher rates.

Figure 9—Tailing phenomenon in 9% illite versus flooding rate. From Seright and Wang (2022).

Strong support for the bridging-adsorption mechanism is provided by the Mw-dependence of HPAM retention on illite, as shown in Figure 10. This figure (data from Seright and Wang 2022) plots effluent concentrations when injecting 1750-ppm HPAM with 30% degree of hydrolysis, but with differing Mw values, ranging from 0.3 million to 18 million g/mol. With the largest polymer (18 million g/mol), the most prominent retention tail is observed, while no retention tail is seen for the smallest polymer (0.3 million g/mol). Presumably, the smallest polymer is too small to bridge between clay grains. Also, the larger the HPAM molecule, the more bridging adsorption that occurs.

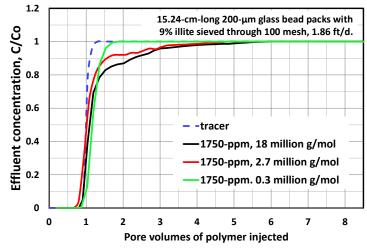


Figure 10—Tailing phenomenon in 9% illite versus flooding rate. Data from Seright and Wang (2022).

To explain the dependence of polymer retention on HPAM degree of hydrolysis (Figure 4), one can rationalize that the acrylate groups are most likely to contribute to polymer-surface bonding. HPAM with 30% degree of hydrolysis (black curve in Figure 4) contains the most carboxylate groups, and is therefore most likely to participate in bridging adsorption and exhibit the most prominent tail. The sulfonate groups (in ATBS copolymers) are much less likely to bond with the clay surface, and apparently, disrupt polymer-surface bonding and bridging adsorption (blue curve in Figure 4, blue and green curves in Figure 5, red curve in Figure 6). The increased retention associated with increasing divalent cation content (Figures 2 and 7) can also be rationalized. Divalent cations are known to form strong interactions with acrylate groups—so much so that hydrolysis and precipitation is a major problem for HPAM polymers at elevated temperatures (Seright et al. 2021). (Of course, it is well known that incorporation of ATBS groups into HPAM polymers reduces this problem, because the ATBS sulfonate groups do not interact strongly with

divalent cations.) If divalent cations accentuated the bridge between the HPAM carboxylate groups and the clay surface (i.e., forming a carboxylate-cation-surface bond), that would be consistent with the high retention values and prominent retention tails seen for kaolinite and illite in Figure 7 (i.e., the green curves). Clays are commonly known for exhibiting ion exchange involving monovalent and divalent cations. This phenomenon supports the idea that bridging of divalent cations between the clay and HPAM carboxylate groups may play an important role in the sensitivity of polymer retention to divalent cation concentration.

Conclusions

- 1. In reviewing the literature prior to 2023, a consensus appears concerning several aspects of polymer retention in porous media. One aspect of the review that may surprise some is that polymer retention is typically not greatly affected by the presence of residual oil. Although many authors reported polymer retention to be modestly lower (by as much as half) with oil present versus without, many other cases were noted where polymer retention was the same or greater without oil present versus with. Only two cases were noted where polymer retention was dramatically lower (i.e., 6-10 times lower) with oil present versus without.
- 2. In contrast to the case for polymer retention, a review of inaccessible pore volume (*IAPV*) in the petroleum literature reveals serious discrepancies. The many inconsistencies for reported *IAPV* values may be due to incomplete and inconsistent volumes of brine flushed during *IAPV* measurements. When designing a polymer flood in reservoirs with moderate to high permeabilities (>500 md), *IAPV* should be assumed to be zero.
- 3. Laboratory retention studies in this work demonstrated that HPAM retention on illite (the dominate clay at the Milne Point polymer flood) was not sensitive to HPAM degree of hydrolysis and monovalent cation concentration. However, HPAM retention on illite increased significantly with increased divalent cation concentration.
- 4. HPAM retention on kaolinite showed very similar behavior to that on illite.
- 5. Retention on illite and Milne Point core material was found to be substantially lower for polymers containing ATBS than for normal HPAM polymers.
- 6. Bridging adsorption was proposed as a viable mechanism to explain our results.

Acknowledgements

We thank Baojun Bai, Abhijit Dandekar, Samson Ning, Brent Sheets, Yin Zhang, and the rest of the team associated with Department of Energy Award Number DE-FE0031606 for interesting discussions. Thanks also to Hilcorp for providing the core material used in this work. We are also grateful to SNF for providing the polymers.

"This material is based upon work supported by the Department of Energy under Award Number DE-FE0031606."

Disclaimer: "This report was prepared as an account of work sponsored by an agency of the United States Government. Neither the United States Government nor any agency thereof, nor any of their employees, makes any warranty, express or implied, or assumes any legal liability or responsibility for the accuracy, completeness, or usefulness of any information, apparatus, product, or process disclosed, or represents that its use would not infringe privately owned rights. Reference herein to any specific commercial product, process, or service by trade name, trademark, manufacturer, or otherwise does not necessarily constitute or imply its endorsement, recommendation, or favoring by the United States Government or any agency thereof. The views and opinions of authors expressed herein do not necessarily state or reflect those of the United States Government or any agency thereof."

Nomenclature

- C = effluent concentration, mg/L or ~ppm [µg/g]
- C_o = injected concentration, mg/L or ~ppm [µg/g]
- C_p = effluent polymer concentration, mg/L or ~ppm [µg/g]
- C_{po} =injected polymer concentration, mg/L or ~ppm [µg/g]
- C_t = effluent tracer concentration, mg/L or ~ppm [µg/g]
- C_{to} =injected tracer concentration, mg/L or ~ppm [µg/g]
- C^* = polymer critical overlap concentration, mg/L or ~ppm [µg/g]
- *IAPV* = inaccessible pore volume
 - k = permeability, darcies [μ m²]
- k_{wsor} = permeability to water at residual oil saturation, darcies [μ m²]
- $Lp = \text{exposure parameter in Eqs. 1 and 2, cm-(wt. fraction)}^{0.5}$
- M_{rock} = mass of rock in the sand pack, g
 - M_w = polymer molecular weight, g/mol [daltons]
 - PV = pore volumes of fluid injected
- ΔPV = pore volumes difference
- R_{pret} = polymer retention, $\mu g/g$
- S_{or} = residual oil saturation
- t = time, seconds
- tb = polymer breakthrough time in Eq. 2, seconds
- u = Darcy velocity, cm/s

References

- Akbari, S. Mahmood, S., Nasr, N., Al-Hajri, S. 2019. A Critical Review of Concept and Methods Related to Accessible Pore Volume during Polymer-Enhanced Oil Recovery. J. Petroleum Science and Engineering 182 106263. doi: 10.1016/jpetrol.2019.106263.
- Alfazazi, U., Chacko, T.N., Al-Shalabi, E.W., AlAmeri, W. 2021. Investigation of Oil Presence and Wettability Restoration Effects on Sulfonated Polymer Retention in Carbonates Under Harsh Conditions. Paper 207892 presented at the Abu Dhabi International Petroleum Exhibition & Conference, Abu Dhabi, UAE, November 2021. doi: 10.2118/207892-MS.
- AlSofi, A. M., Wang, J., Leng, Z., Abbad, M., and Kaidar, Z. F. 2017. Assessment of Polymer Interactions with Carbonate Rocks and Implications for EOR Applications. Paper SPE 188086 presented at the SPE Kingdom of Saudi Arabia Annual Technical Symposium and Exhibition. Dammam, Saudi Arabia. 24-27 April. doi: <u>10.2118/188086-MS</u>.
- AlSofi, A.M., Wang, J., AlBoqmi, A.M., AlOtaibi, M.B., Ayirala, S.C., AlYousef, A.A. 2019. Smartwater Synergy with Chemical Enhanced Oil Recovery: Polymer Effects on Smartwater. SPE Res Eval & Eng 22(1): 61–77. doi: 10.2118/184163-PA.
- Beteta, A., Nurmi, L., Rosati, L., Hanski, S., McIver, K., Sorbie, K., Toivonen, S.K. Impact of Acrylate and 2-Acrylamido-Tertiary-Butyl Sulfonic Acid Content on the Enhanced Oil Recovery Performance of Synthetic Polymers." SPE J. 26 (04): 2092–2113. 2021. https://doi.org/10.2118/200441-PA
- Broseta, D. Medjahed, F., Lecourtier, J., and Robin, M. 1995. Polymer Adsorption/Retention in Porous Media: Effects of Core Wettability and Residual Oil. SPE Advanced Technology Series 1(1) 103-112. doi: 10.2118/24149-PA.
- Camilleri, D., Engelsen, S., Lake, L.W., Lin, E.C., Ohno, T., Pope, G., Sephehrnoori, K. 1987. Description

of an Improved Compositional Micellar/Polymer Simulator. SPE Reservoir Engineering 2(4): 1987) 427-432. doi: 10.2118/13967-PA.

- Chauveteau, G., Lecourtier, J., and Lee, L.T. 1987. Reduction of Polymer Adsorption on Reservoir Rocks. Presented at the 4th European Symposium on Enhanced Oil Recovery. Hamburg. 27-29 October, 1987.
- Chauveteau, G., Denys, K., and Zaitoun, A. 2002. New Insight on Polymer Adsorption under High Flow Rates. Paper SPE 75183 presented at the 2002 SPE/DOE Improved Oil Recovery Symposium. Tulsa, OK. 13-17 April. doi: 10.2118/75183-MS.
- Chiappa, L., Mennella, A. Lockhart, T.P., Burrafato, G. 1999. Polymer Adsorption at the Brine/Rock Interface: The Role of Electrostatic Interactions and Wettability. *J. of Petroleum Science and Engineering* **24**(1999) 113-122.
- Dandekar, A., Bai, B., Barnes, J., Cercone, D., Ciferno, J., Edwards, R., Ning, S., Schulpen, W., Seright, R., Sheets, B., Wang, D., Zhang, Y. 2021. Heavy Oil Polymer EOR in the Challenging Alaskan Arctic It Works! Paper URTeC presented at the Unconventional Resources Technology Conference held in Houston, Texas, USA, 26-28 July. doi: 10.15530/urtec-2021-5077
- Dang, C.T.Q., Chen, Z., Nguyen, N.T.B., Bae, W., and Phung, T.H. 2011. Development of Isotherm Polymer/Surfactant Adsorption Models in Chemical Flooding. Paper SPE 147872 presented at the 2011 SPE Asia Pacific Oil and Gas Conference and Exhibition. Jakarta, Indonesia. 20-22 September. doi: 10.2118/147872-MS.
- Dawson, R., and Lantz, R.B. 1972. Inaccessible Pore Volume in Polymer Flooding. *SPE Journal* **12** (5): 448–452. doi: 10.2118/3522-PA.
- De Gennes, P-G. 1979. *Scaling Concepts in Polymer Physics*. Cornell University Press. Ithica, New York. 76-97.
- Dean, R.M., Britton, C.J., Driver, J.W., Pope, G.A. 2022. State-of-the-Art Laboratory Methods for Chemical EOR. Paper SPE 209351 presented at the SPE Improved Oil Recovery Conference, Virtual, April 2022. doi: 10.2118/209351-MS.
- Dominguez, J.G. and Willhite, G.P. 1977. Retention and Flow Characteristics of Polymer Solutions in Porous Media. *SPE Journal* **17**(2): 111-121. doi: 10.2118/5835-PA.
- Dupuis, G., Antignard, S., Giovannetti, B., Gaillard, N., Jouenne, S., Bourdarot, G., Morel, D., and Zaitoun, A. 2017. A New Thermally Stable Synthetic Polymer for Harsh Conditions of Middle East Reservoirs. Part I. Thermal Stability and Injection in Carbonate Cores. Paper SPE 188479 presented at the Abu Dhabi International Petroleum Exhibition & Conference, Abu Dhabi, UAE, November 2017. doi: <u>10.2118/188479-MS</u>.
- Fedorov, K.M., Pospelova, T.A, Kobyashev, A.V, Gilmanov, A.Y., Kovalchuk, T.N., and Aleksand P.S. 2021. Determination of Adsorption-Retention Constants and Inaccessible Pore Volume for High-Molecular Polymers. Paper SPE 206428 presented at the SPE Russian Petroleum Technology Conference, Virtual, 12-15 October 2021. doi: 10.2118/206428-MS.
- Ferreira, V.H.S. and Moreno, R.B.Z.L. 2020. Polyacrylamide Adsorption and Readsorption in Sandstone Porous Media. *SPE Journal* **25(1)**: 497-514. doi:10.2118/199352-PA.
- Friedmann, F. 1986. Surfactant and Polymer Losses. SPE Reservoir Engineering 1(3): 261-271. doi:10.2118/11779-PA.
- Gaillard, N., Giovannetti, B., Favero, C., Caritey, J.P., Dupuis, G., & Zaitoun, A. 2014. New Water Soluble Anionic NVP Acrylamide Terpolymers for Use in Harsh EOR Conditions. Paper SPE 169108. Presented at the SPE Improved Oil Recovery Conference. Tulsa, Oklahoma. 12-16 April. doi: 10.2118/169108-MS.
- Ghosh, P., Ould Metidji, M., Dupuis, G., Wilton, R., Ravikiran, R., Bowers, A., Seright, R. 2021. Pushing the Envelope of Polymer Injectivity in Low Permeability Sandstones. Paper 35 presented at the EAGE IOR 2021 21st European Symposium on Improved Oil Recovery. Online Event. 19-22 April.
- Gilman, J.R. and MacMillan, D.J. 1987. Improved Interpretation of the Inaccessible Pore-Volume Phenomenon. *SPE Formation Evaluation* **2**(4): 442-448. doi:10.2118/13499-PA.
- Green, D.W., and Willite, G.P. 1998. Enhanced Oil Recovery. Textbook Series, SPE, Richardson, Texas

6: 100–185.

- Hirasaki, G.J. and Pope, G.A. 1974. Analysis of Factors Influencing Mobility and Adsorption in the Flow of Polymer Solution Through Porous Media. *SPE Journal* **14** (4): 337–346. doi: 10.2118/4026-PA.
- Huang, Y., and Sorbie, K.S. 1993. Scleroglucan Behavior in Flow through Porous Media: Comparison of Adsorption and In-Situ Rheology with Xanthan. Paper SPE 25173 presented at the 1993 International Symposium on Oilfield Chemistry. New Orleans, LA. 2-5 March. doi: 10.2118/25173-MS.
- Hughes, D.S., Teew, D., Cottrell, C.W., and Tollas, J.M. 1990. Appraisal of the Use of Polymer Injection to Suppress Aquifer Influx and to Improve Volumetric Sweep in a Viscous Oil Reservoir. SPE Reservoir Engineering 5(1): 33-40. doi:10.2118/17400-PA.
- Huh, C., Lange, E.A., and Cannella, W.J. 1990. Polymer Retention in Porous Media. Paper SPE 20235 presented at the SPE/DOE Symposium on Enhanced Oil Recovery. Tulsa, OK. 22-25 April. doi: 0.2118/20235-MS.
- Jennings, R.R., Rogers, J.H., West, T.J. 1971. Factors Influencing Mobility Control by Polymer Solutions. J. Pet. Tech. 23(3): 391-401. doi: 10.2118/2867-PA.
- Jewett, R.L., Schurz, G.F. 1970. Polymer Flooding—A Current Appraisal. J. Pet. Tech. 22(6): 675-684. doi: 10.2118/2545-PA.
- Jouenne, S. and Levache, B. 2020. Universal Viscosifying Behavior of Acrylamide-Based Polymers Used in Enhanced Oil Recovery. *Journal of Rheology* 64(5) 1295-1313. doi: 10.1122/8.0000063.
- Kolodziej, E.J. 1988. Transport Mechanisms of Xanthan Biopolymer Solutions in Porous Media. Paper SPE 18090 presented at the 1988 SPE Annual Technical Conference and Exhibition. Houston, TX. (2-5 October). doi: 10.2118/18090-MS.
- Li, Z., Ayirala, S., Mariath, R., AlSofi, A., Xu, Z., Yousef, A. 2020. Microscale Effects of Polymer on Wettability Alteration in Carbonates. *SPE Journal* **25**(4): 1884–1894. doi: 10.2118/200251-PA.
- Liauh, W.C., Duda, J.L., and Klaus, E.E. 1979. An Investigation of the Inaccessible Pore Volume Phenomena. Paper SPE 8751. 20 August. doi: 10.2118/8751-MS.
- Lotsch, T., Muller, T., Pusch, G. 1985. The Effect of Inaccessible Pore Volume on Polymer Core Experiments. Paper SPE 13590 presented at the International Symposium on Oilfield and Geothermal Chemistry. Phoenix, AZ. 9-11 April. doi: 10.2118/13590-MS.
- MacWilliams, D.C., Rogers, J.H., and West, T.J. 1973. Water Soluble Polymers in Petroleum Recovery in *Water Soluble Polymers*. N.M. Bikales (ed.) Plenum Press. New York City, NY (1973) 105-126.
- Maerker, J.M. 1973. Dependence of Polymer Retention on Flow Rate. *J Pet Technol* **25** (11): 1307–1308. SPE-4423-PA. doi: 10.2118/4423-PA.
- Manichand, R.N., and Seright, R.S. 2014. Field vs Laboratory Polymer Retention Values for a Polymer Flood in the Tambaredjo Field. *SPE Res Eval & Eng.* **17**(3): 314-325 doi: 10.2118/169027-PA.
- Martin, F.D. and Sherwood, N. 1975. The Effect of Hydrolysis of Polyacrylamide on Solution Viscosity, Polymer Retention, and Flow Resistance Properties. Paper SPE 5339 presented at the 1975 Rocky Mountain Regional Meeting. Denver, CO. 7-9 April. doi: 10.2118/5339-MS.
- Martin, F.D., Hatch, M.J., Shepitka, J.S., and Ward, J.S. 1983. Improved Water-Soluble Polymers for Enhanced Oil Recovery. Paper SPE 11786 presented at the SPE International Symposium on Oilfield and Geothermal Chemistry. Denver, CO. 1-3 June. doi: 10.2118/11786-MS.
- Masalmeh, S., AlSumaiti, A., Gaillard, N., Daguerre, F., Skauge, T., & Skuage, A. 2019. Extending Polymer Flooding Towards High-Temperature and High-Salinity Carbonate Reservoirs. Paper SPE 197647 presented at the Abu Dhabi International Petroleum Exhibition & Conference. Abu Dhabi, UAE, 11-14 November. http://dx.doi.org/10.2118/197647-MS.
- Meister, J.J., Pledger, H., Hogen-Wsch, T.E., and Butler, G. 1980. Retention of Polyacrylamide by Berea Sandstone, Baker Dolomite, and Sodium Kaolinite during Polymer Flooding. Paper SPE 8981 presented at the 1980 International Symposium on Oilfield and Geothermal Chemistry. Stanford, CA. 28-30 May. doi: 10.2118/8981-MS.
- Mungan, N. 1969. Rheology and Adsorption of Aqueous Polymer Solutions. *Journal of Canadian Petroleum Technology* **8**(2): 45-50. doi:10.2118/ <u>69-02-01</u>.

- Pancharoen, M., Thiele, M.R., and Kovscek, A.R. 2010. Inaccessible Pore Volume of Associative Polymer Floods. Paper SPE 129910 presented at the SPE Improved Oil Recovery Symposium. Tulsa, OK. 24-28 April. doi: 10.2118/129910-MS.
- Sagyndikov, M.S., Kushekov, R.M., and Seright, R.S. 2022a. Review of Important Aspects and Performances of Polymer Flooding versus ASP Flooding. Bulletin of the University of Karagand, *Chemistry.Geofluids* 2022, Article ID 6740531. Wiley Hindawi. doi: 10.1155/2022/6740531.
- Sagyndikov, M.S., Seright, R.S., Tuyakov, N. 2022b. An Unconventional Approach to Model a Polymer Flood in the Kalamkas Oilfield. Paper SPE 209355 presented at the SPE Virtual Improved Oil Recovery Conference. 25-29 April 2022. doi:10.2118/209355-MS.
- Satter, A., Shum, Y.M., Adams, W.T., and Davis, L.A. 1980. Chemical Transport in Porous Media with Dispersion and Rate-Controlled Adsorption. *SPE Journal* **20**(3): 129-138. doi: 10.2118/6847-PA.
- Sebastian, A.M., Muhammad, W., Al-Shalabi, E., AlAmeri, W., Mohanty, K., Masalmeh, S., AlSumaiti, A.M. 2022. Effect of Make-Up Water Salinity on Polymer Adsorption in Carbonate Reservoirs. Paper SPE 209964 presented at the SPE Annual Technical Conference and Exhibition, Houston, Texas, USA, October 2022. doi: 10.2118/209964-MS.
- Seright, R.S. 1991. Impact of Dispersion on Gel Placement for Profile Control. *SPE Res Eng* **6**(3): 343–352. http://dx.doi.org/10.2118/20127-PA.
- Seright, R.S., Prodanovic, M., and Lindquist, W.B. 2006. X-Ray Computed Microtomography Studies of Fluid Partitioning in Drainage and Imbibition Before and After Gel Placement. SPE Journal 11 (2): 159–170. doi: 10.2118/89393-PA.
- Seright, R., Lindquist, W., and Cai, R. 2009. Pore-Level Examination of Gel Destruction During Oil Flow. *SPE Journal* **14**(3): 472-476. doi: 10.2118/112976-PA.
- Seright, R.S. 2017. How Much Polymer Should Be Injected during a Polymer Flood? Review of Previous and Current Practices. *SPE Journal* 22(1): 1-18. doi: 10.2118/179543-PA.
- Seright, R.S., Wavrik, K.E., Zhang, G. & AlSofi, A.M. 2021. Stability and Behavior in Carbonate Cores for New EOR Polymers at Elevated Temperatures in Hard Saline Brines. SPE Reservoir Evaluation & Engineering 24(1) 1-18. doi:10.2118/200324-PA.
- Seright, R.S. Wang, D. 2022. Polymer Retention Tailing Phenomenon Associated with the Milne Point Polymer Flood. *SPE Journal* 27. doi:10.2118/209354-PA.
- Seright. R.S., Wang, D. 2023 Polymer Flooding: Current Status and Future Directions. *Petroleum Science* **20**(2023): 7 February. doi: 10.1016/j.petsci.2023.02.002.
- Shankar, V., Shekhar, S., Gupta, A.B Kumar, S., Brown, A., Veerbhadrappa, S., Nakutnyy. P. 2022. Mangala Polymer Flood Performance: Connecting the Dots Through In-Situ Polymer Sampling. SPE Res Eval Eng. 25(4): 655–666. https://doi.org/10.2118/206146-PA.
- Skauge, Arne. 2013. EOR Introduction. Presented at the FORCE-EOR Competence Building seminar, Stavanger, Norway. 6-7 November. http://www.force.org/Global/Seminars/2013/EOR%20Competence%20Building%20workshop/Prese ntations/1 Intro EOR%20introduction Arne Skauge.pdf
- Skauge, T., Sorbie, K., Al-Sumaiti, A., Masalmeh, S., Skauge, A. 2021. Polymer in-Situ Rheology in Carbonate Reservoirs. Paper SPE 207286 presented at the Abu Dhabi International Petroleum Exhibition & Conference, Abu Dhabi, UAE, November 2021. doi: 10.2118/207286-MS.
- Song, H., Ghosh, P., Mejia, M., Mohanty, K. 2022. Polymer Transport in Low-Permeability Carbonate Rocks. *SPE Reservoir Evaluation & Engineering* **25**. doi:10.2118/206024-PA.
- Sorbie, K.S. 1991. Polymer-Improved Oil Recovery. Blackie and Son. Glasgow. 50.
- Souayeh, M., Al-Maamari, R.S., Mansour, A., Aoudia, M., and Divers, T. 2022. Injectivity and Potential Wettability Alteration of Low-Salinity Polymer in Carbonates: Role of Salinity, Polymer Molecular Weight and Concentration, and Mineral Dissolution. SPE Journal 27(1): 840–863. doi: 10.2118/208581-PA.
- Stavland, A., Jonsbråten, H.C., Lohne, A., Moen, A., Giske, N.H. 2010. Polymer Flooding Flow Properties in Porous Media Versus Rheological Parameters. Paper SPE 131103 presented at the SPE

EUROPEC/EAGE Annual Conference and Exhibition, Barcelona, Spain, June 2010. doi: 10.2118/131103-MS.

Surtek. 2020. Webinar on EOR/polymer flooding. https://www.surtek.com/.

- Szabo, M.T. 1975. Some Aspects of Polymer Retention in Porous Media Using a C¹⁴-Tagged Hydrolyzed Polyacrylamide. *SPE Journal* **15**(4): 323-337. doi: 10.2118/4668-PA.
- Szabo, M.T. 1979. An Evaluation of Water-Soluble Polymers for Secondary Oil Recovery-Part 2. J. *Petroleum Technology* **31**(5): 561-570. <u>doi: 10.2118/6601-PA</u>.
- Vela, S., Peaceman, D.W., and Sandvik, E.I. 1976. Evaluation of Polymer Flooding in a Layered Reservoir with Crossflow, Retention, and Degradation. *SPE Journal* **16** (2): 82–96. doi: 10.2118/5102-PA.
- Vermolen, E.C.M., van Haasterecht, M.J.T. Masalmeh, S.K., Faber, M.J., Boersma, D.M., and Gruenenfelder, M. 2011. Pushing the Envelope for Polymer Flooding Towards, High-temperature and High-salinity Reservoirs with Polyacrylamide Based Ter-polymers. Paper SPE 141497 presented at the SPE Middle East Oil and Gas Show and Conference. Manama, Bahrain. 25-28 September. doi: 10.2118/141497-MS.
- Vossoughi, S., Smith, J.E., Green, D.W., and Willhite, G.P. 1984. A New Method to Simulate the Effects of Viscous Fingering on Miscible Displacement Processes in Porous Media. SPE Journal 24(1): 56-64. doi: 10.2118/10970-PA.
- Wan, Hao, and Seright, R.S. 2017. Is Polymer Retention Different Under Anaerobic vs. Aerobic Conditions? SPE Journal 22(2): 431-437. doi: 10.2118/179538-PA.
- Wang, D., Li, C., & Seright, R.S. 2020. Laboratory Evaluation of Polymer Retention in a Heavy Oil Sand for a Polymer Flooding Application on Alaska's North Slope. SPE Journal 25(4) 1842-1856. doi:10.2118/200428-PA.
- Wang, J., AlSofi, A.M., Boqmi, A.M. 2021. A Core-Scale Study of Polymer Retention in Carbonate Cores at Different Wettability and Residual Oil Conditions. J. *Petroleum Science and Engineering* 197 (2021) 108099. doi: 10.1016/j.petrol.2020.108099.
- Wever, D.A Z., Bartlema, H., ten Berge, A.B.G.M., Al-Mjeni, R., and Glasbergen, G. 2018. The Effect of the Presence of Oil on Polymer Retention in Porous Media from Clastic Reservoirs in the Sultanate of Oman. Paper SPE 190430 presented at the SPE EOR Conference at Oil and Gas West Asia. Muscat, Oman. 26-28 March. doi.org/10.2118/190430-MS.
- Yuan, C., Delshad, M., and Wheeler, M.F. 2010. Parallel Simulations of Commercial-Scale Polymer Floods. Paper SPE 123441 presented at the 2010 SPE Western Regional Meeting held in Anaheim, California. 27-29 May. doi: 10.2118/123441-MS.
- Zaitoun, A. and Kohler, N. 1987. The Role of Adsorption in Polymer Propagation Through Reservoir Rocks. Paper SPE 16274 presented at the SPE International Symposium on Oilfield Chemistry, San Antonio, Texas, USA, 4–6 October. doi: 10.2118/16274-MS.
- Zaitoun, A., and Kohler, N. 1988. Two-Phase Flow through Porous Media: Effect of an Adsorbed Polymer Layer. Paper SPE 18085 presented at the SPE Annual Technical Conference and Exhibition. Houston, TX. 2-5 October. doi: 10.2118/18085-MS.
- Zhang, Guoyin, and Seright, R.S. 2014. Effect of Concentration on HPAM Retention in Porous Media. SPE Journal 19(3): 373-380. Paper 166256. http://dx.doi.org/10.2118/166256-PA.
- Zhang, Guoyin, and Seright, R.S. 2015. Hydrodynamic Retention and Rheology of EOR Polymers in Porous Media. Paper SPE 173728 presented at the SPE International Symposium on Oilfield Chemistry. The Woodlands, Texas, 13-15 April. doi: 10.2118/173728-MS.
- Zheng, C.G., Gall, B.L., Gao, H.W., Miller, A.E., and Bryant, R.S. 2000. Effects of Polymer Adsorption and Flow Behavior on Two-Phase Flow in Porous Media. SPE Reservoir Evaluation & Engineering 3(3): 216-223. doi: 10.2118/64270-PA.
- Zitha, P.L.J., van Os, K.G.S., and Denys, K.F.J. 1998. Adsorption of Linear Flexible Polymers during Laminar Flow through Porous Media: Effect of the Concentration. Paper SPE 39675 presented at the 1998 SPE/DOE Improved Oil Recovery Symposium. Tulsa, OK. 19-22 April. doi: 10.2118/39675-MS.
 Zitha, P.L.J., and Botermans, C.W. 1998. Bridging Adsorption of Flexible Polymers in Low-Permeability

23

Porous Media. SPE Prod & Fac 13(1): 15–20. doi: 10.2118/36665-PA.

SI Metric Conversion Factors

 $\begin{array}{rll} cp \ x \ 1.0^{*} & E-03 & = Pa \cdot s \\ ft \ x \ 3.048^{*} & E-01 & = m \\ in. \ x \ 2.54^{*} & E+00 & = cm \\ mD \ x \ 9.869 \ 233 \ E-04 & = \mu m^{2} \\ psi \ x \ 6.894 \ 757 \ E+00 & = kPa \\ * \ Conversion \ is \ exact. \end{array}$